350/400 Watt Pulse Start Lamp 38425 DATA SHEET





MP 350W/400W/C/U/ED28/PS/737 GENERAL Characteristics ELECTRICAL

Lamp Type	MH Pulse Start Single Ended
ANSI Code ¹	M131/0, M155/0 (M135 Comp)
Bulb Shape	ED28
Base Type	Mogul (EX39)
Bulb Finish	Coated
Rated Life (V)	20000 hours
Rated Life (H)	15000 hours
Operating Position	Universal

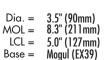
Lamp Watts 350/400 Lamp Oper. Voltage (Nom.) 135

SUSTAINABILITY

Mercury Amount (mg)	41.0
Picograms of Hg per Mean Lumen Hour (V)	61

Universal Any Position

00	1
2	(
ш	



PHOTOMETRIC

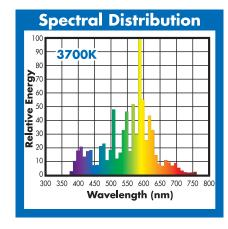
Initial Lumens / LPW (V) ²	39000 / 98
Initial Lumens / LPW (H) ³	35100 / 88
Lamp Lumen Depreciation (LLD)	0.86 (86%) @ 8000 hours
Correlated Color Temperature	3700K
Chromaticity Coordinates (CIE-x,y)	.395 .390
Color Rendering Index (CRI) R _a	70

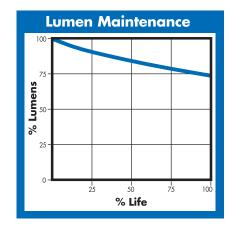
PHYSICAL

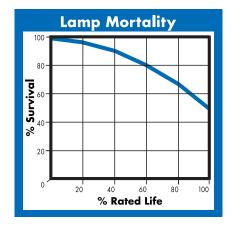
Bulb Diameter	3.5" (90mm)
Max. Overall Length (MOL)	8.3" (211mm)
Light Center Length (LCL)	5.0" (127mm)
Effective Arc Length	N/A
Max. Base Temperature (°C)	230
Max. Bulb Temperature (°C)	450
Socket Pulse Rating (KV)	4
Luminaire Type	Open / Enclosed Rated

NOTES

- Lamp performance ratings published in this data sheet are based upon operation with approved 400W electronic
- Nominal color temperature rating is based on Vertical ($\pm 15^{\circ}$) operation of the lamp. Off-vertical positions will result in higher color temperature.
- Minimum Starting Temperature: -40°C/°F.
- Product may contribute towards satisfying MR-Credit 4 under
- ¹ Lamp can be operated on 350W or 400W ballast.
- ² When operated on 350W ballast, Initial Lumens / LPW (V): 33000 / 94
- ³ When operated on 350W ballast, Initial Lumens / LPW (H): 29700 / 85







(800) 451-2606

6675 Parkland Blvd., Suite 100 Solon, Ohio 44139 USA

E-mail: Venture_Lighting@VentureLighting.com

VentureLighting.com

THIS LAMP CONFORMS TO FEDERAL STANDARD 21 CFR 1040.30 Complies with (CE), Low Voltage (CE), WEEE and RoHS Directives

Warning: This lamp can cause skin burn and eye inflammation from shortwave ultraviolet radiation if outer envelope of the lamp is broken or punctured. Do not use where people will remain for more than a few minutes unless adequate shielding or other safety precautions are used. Lamps that will automatically extinguish when outer envelope is broken or punctured are commercially available.